INTEREST OF A DRYING AND SOOTHING DERMO-COSMETIC SPRAY IN THE MANAGEMENT OF DIAPER DERMATITIS

Sandrine Bergera-Virassamynaïk¹, Soumia Bayarassou¹, Marlène Chavagnac-Bonneville^{1,2}, and Michèle Sayag¹

¹NAOS Group, Research and Development Department, Aix-en-Provence, France; ²NAOS Institute of Life Science, Aix-en-Provence, France

INTRODUCTION

Diaper dermatitis leads to approximately 20% of childhood dermatology visits because of the recurring symptoms. It occurs in an occlusion area in contact with irritants from urine and feces, and subject to frictions. The study aims to evaluate the tolerance and efficacy of a drying and soothing dermo-cosmetic spray, and as such avoiding friction during application, in babies with erythema diaper zone.

MATERIALS & METHODS

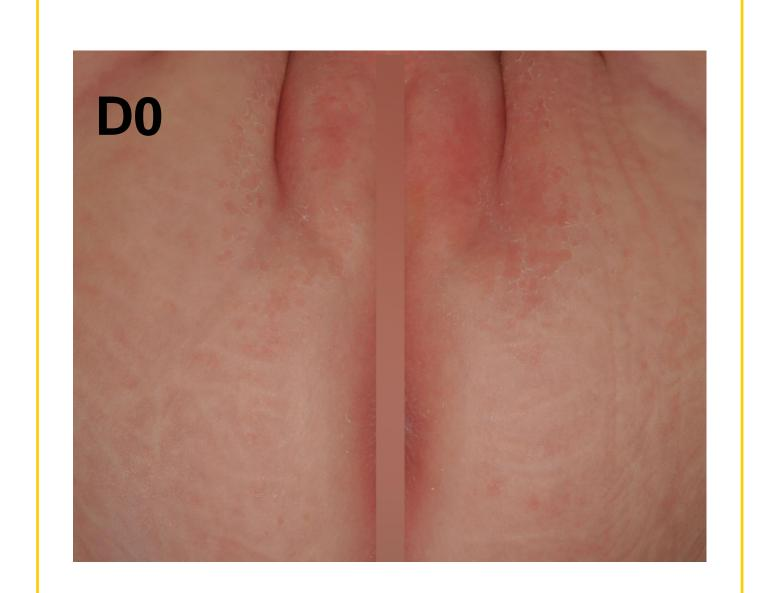
In an open intra-individual study under pediatric control, 31 babies (mean age 15 ± 2 months) with diaper erythema were included. Their parents applied the spray after each diaper change (twice daily at minimum) for 28 days. At D0 (Day 0), D7 and D28, clinical signs and repairing efficacy were assessed by the pediatrician using a 5 point-scale (0 to 4), and photographs were also taken. The redness was measured with the a* parameter using a spectrophotometer at D0 and D7. At D28 the pediatrician evaluated the global efficacy using a 4 point-scale (0 to 3) and the tolerance.

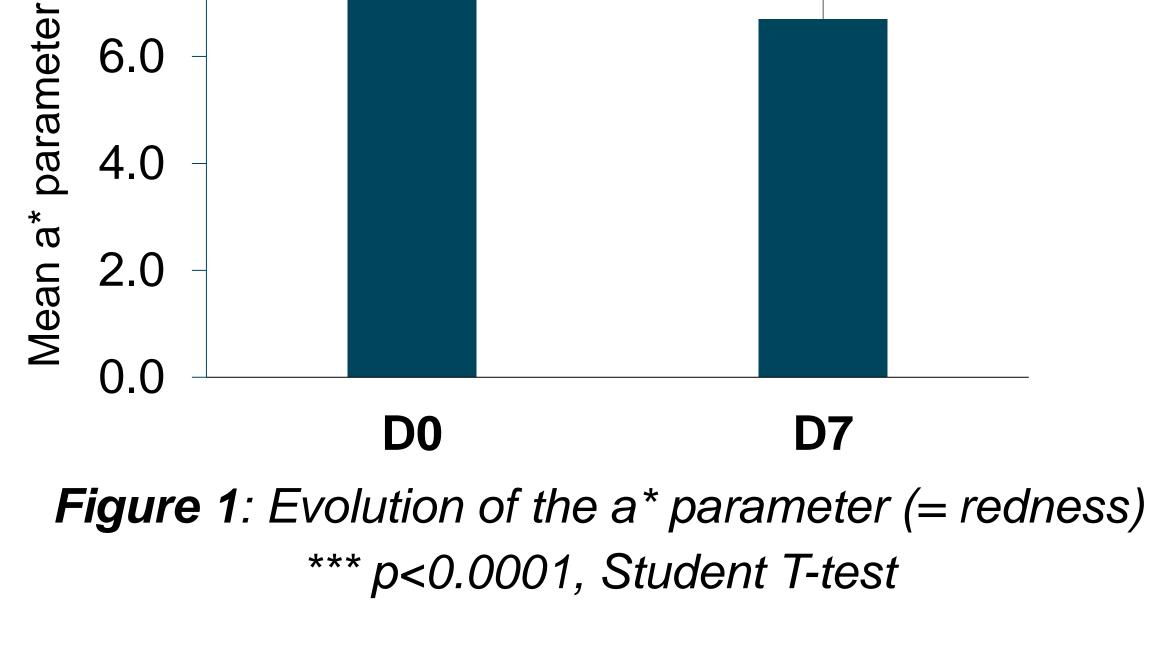
RESULTS

At D7, the spray presented a significant anti-redness effect (Figure 1), associated with the significant decrease of the erythema at D7 and D28 (Figure 2), as illustrated by the photographs (Figure 3). Itching and dryness completely disappeared at both D7 and D28. The repairing efficacy was effective to very effective for 83% of the babies at D7 and 94% at D28 (Figure 4). And the global efficacy was scored effective to very effective for 97% of the babies at D28 (Figure 5).

Concerning the parents' assessment between each diaper change, 100% of the parents found the skin was soothed and repaired, with less irritation, discomfort sensation or redness, and that the spray improved the skin state and respected child's skin. The spray was very well tolerated during the whole study.







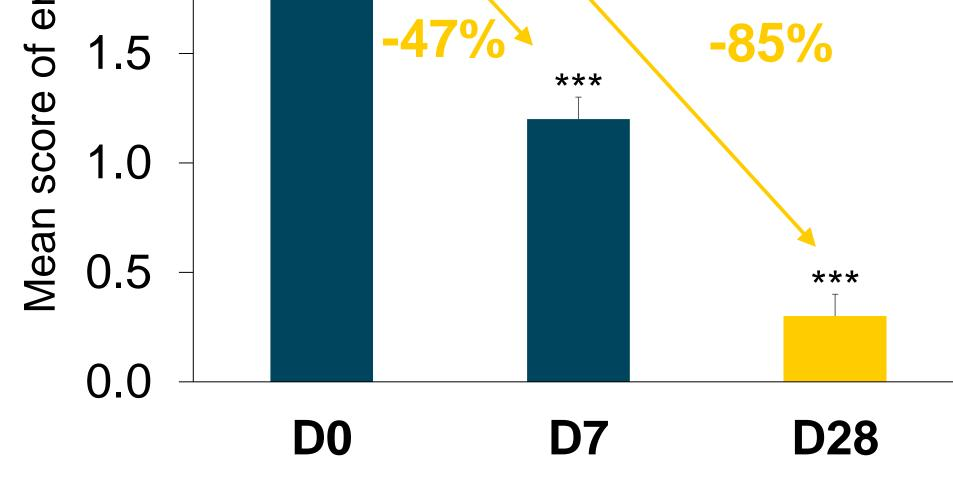
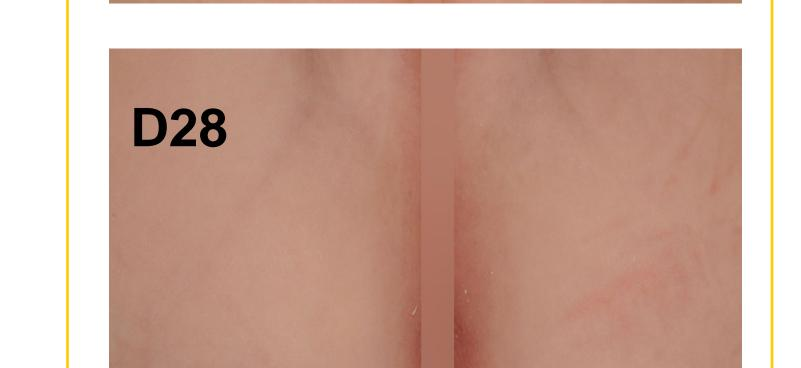
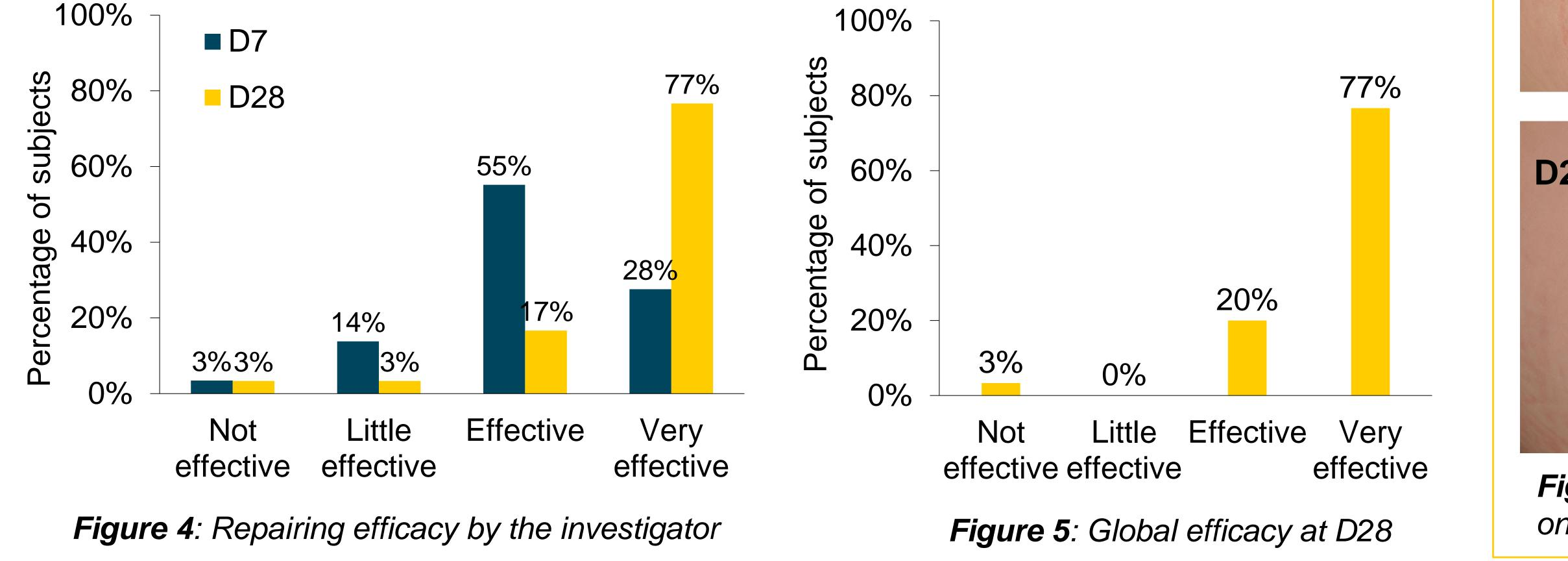



Figure 2: Evolution of erythema intensity *** *p*<0.0001, *Wilcoxon*











NAOS

CONCLUSION

This dermo-cosmetic spray shows very good tolerance and efficacy in the management of diaper dermatitis. Application of such product since the first erythemal sign could contribute to avoid dermatitis onset.

ESPD 2023, Malaga (Spain)